

Fact Sheet

Real Estate Credit Investments (RECI) is a closed-ended investment company which originates and invests in real estate debt secured by commercial or residential properties in the United Kingdom and Western Europe.

The Investment Objective of the Company is to provide Shareholders with attractive and stable returns, primarily in the form of quarterly dividends, by exposure to a diversified portfolio of real estate credit investments, predominantly comprising real estate loans and bonds.

MONTHLY UPDATE

As at 31 March 2025, the Company was invested in a diversified portfolio of 21 investments with a valuation of £292.2m. The Company's available cash was £25.6m and net effective leverage was 16.2%.

During the month, RECI received par repayments in two positions:

- Senior Loan for development of Hotels in Finland: received net proceeds of c.£9.5m and achieved a gross levered IRR of 10.7%.
- Senior Loan for the development of a hotel in Dublin: received net proceeds of c.£5.6m and achieved a gross levered IRR of 8.5%.

Additionally, the Company invested £1.5m (net) into a new deal for the redevelopment of a 4-star hotel located in Courchevel, France.

A full attribution of changes in the NAV per share is presented in the table:

		La
February NAV	145.9p	Fir
Interest income	1.1p	Ne
Asset valuations	-0.5p	Di In
FX	0.1p	
Expenses	-0.2p	Po
Dividend	-3.0p	M

March	NAV	143.4p

COMPANY INFORMATION

	Bloomberg Ticker	RECI LN Equity
	ISIN	GB00B0HW5366
	Legal Structure	Closed End Fund
	Domicile	Guernsey
	Traded CCY	GBP
	Launch Date	December 2005
	Financial Year End	31 March 2025
-	Next AGM	September 2025
	Dividend Frequency	Quarterly
	Investment Manager	Cheyne Capital
	Portfolio Manager	Ravi Stickney
	Management Fee	1.25% of NAV
	Performance Fee	20% above 7% hurdle

ORDINARY SHARE CLASS

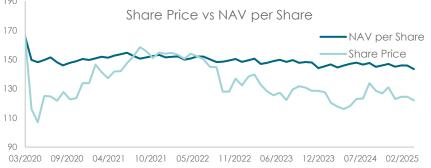
Shares in Issue (with voting rights)	221.9m
Share Price	122.0p
Market Capitalisation	£270.7m
NAV Per Share ¹	143.4p
Net Assets ¹	£318.3m
Share Price Discount to NAV	(14.9)%

NAV

Investments	£292.2m
Available Cash	£25.6m
Cash Held as Collateral	£2.8m
Total Cash	£28.7m
GAV	£320.6n
Accrued Expenses	(£2.3m
NAV	£318.3n

DIVIDEND INI ORMATION	
Dividends paid/declared ²	12.0p
Dividend Yield on Share Price	9.89

PERFORMANCE



Total Return ³	MTD	YTD	1 yr	3 yr	5 yr
NAV	0.4%	7.7%	7.7%	22.0%	43.2%

Past performance is not a guide to the future. The potential for profit is accompanied by the possibility of loss.

PORTFOLIO BREAKDOWN

Unfunded Commitments

Investment Portfolio⁴ £292.2m Number of **Positions**

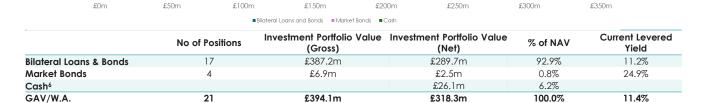
WA Yield⁵

WA LTV12

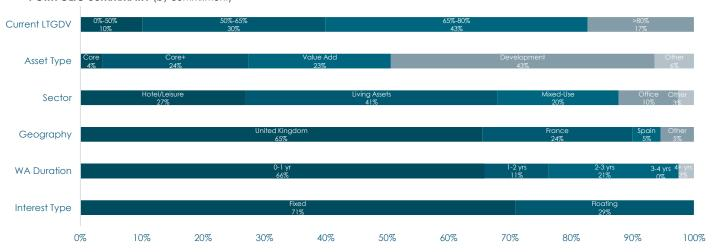
11.4% 66.0%

LTV information is based on the current LTV (calculated in accordance with note 12) rather than the previously presented LTV at the point of investment

Assets and Commitments



PORTFOLIO SUMMMARY (by commitment)



TOP 10 POSITIONS (by commitment)

	Description		% of Gross Investments	RECI Commitment	LTV ¹²	Investment Strategy	Sector	Country	Asset Type ⁷
1	Senior Loan refinance of four 4-star upscale hotels in central London	£65.4 m	17%	£65.6 m	66%	Senior Loan	Hotel	United Kingdom	Core+
2	Student accommodation development in London.	£58.5 m	15%	£55.9 m	69%	Senior Profit Participating Loan	Student Accommodation	United Kingdom	Development
3	Light industrial, office and mid-market residential asset portfolio in the UK.	£58.0 m	15%	£82.1 m	59%	Senior Loan	Mixed-Use	United Kingdom	Value Add
4	Residential, affordable housing and mixed-use scheme over five blocks within Greater London.	£30.5 m	8%	£32.7 m	58%	Senior Loan	Residential	United Kingdom	Development
5	Co-living development in central London	£28.5 m	7%	£26.7 m	77%	Senior Profit Participating Loan	Co-Living	United Kingdom	Development
6	Refurbishment and extension of a freehold office building in Saint Ouen, Paris	£25.6 m	7%	£30.4 m	100%	Senior Loan	Office	France	Value Add
7	Senior refinance of the existing portfolio of 6 stabilised and fully operational properties (hotels and spas) across England	£19.1 m	5%	£19.6 m	68%	Senior Loan	Hotel	United Kingdom	Core+
8	Income producing residential developer in France	£17.6 m	4%	£20.6 m	33%	Senior Loan	Housebuilder	France	Development
9	Senior loan made to refinance a later living development in Kensington, South West London.	£17.5 m	4%	£19.7 m	65%	Senior Loan	Assisted Living	United Kingdom	Core+
10	Senior development loan for the construction of luxury villas in Ibiza, Spain	£16.7 m	4%	£22.4 m	33%	Senior Loan	Residential	Spain	Development

BILATERAL LOAN AND BOND PORTFOLIO SUMMMARY

BILATERAL LOAN AND BOND PORTFOLIO SUMMMARY		MARKET BOND PORTFOLIO SUMMARY		
Number of assets	17	Number of assets	4	
Total committed capital ⁷	£468.7m	Gross fair value	£6.9m	
Total capital deployed ⁷	£420.8m			
Leverage deployed ⁸	£80.2m	Net fair value	£2.5m	
Drawn fair value (gross)	£387.2m	Leverage deployed ⁸	£4.3m	
Drawn fair value (net)	£289.7m	Weighted average unlevered yield9	12.8%	
Weighted average unlevered yield9	10.4%	Weighted average levered yield ¹⁰	24.9%	
Weighted average portfolio yield ¹⁰	11.2%	,	24.770	
Weighted Average Current LTGDV*	67.3%	Weighted average current LTV ¹¹	70.3%	
Weighted average life (yrs)	1.0	Weighted average life (yrs)	2.3	

FINANCING SUMMARY

	Balance Sheet Leverage ^{13 14}	Contingent Liabilities ¹⁴	Cash ⁶	Net Effective Leverage	Asset Level Structured Funding
£ Amount	£70.8m	£9.3m	£28.5m	£51.7m	£31.0m
% of NAV ¹³	22.3%	2.9%	8.9%	16.2%	9.8%
W/A cost of finance	7.5%				8.2%

Footnotes

- 1. Unaudited estimated figures produced by Cheyne Capital. Final audited values may be materially different from the numbers shown. The NAV of the Company's investments are a function of the following: Mark to market on its listed, public market bond portfolio; and the Manager's valuation of its bilateral loan book on a fair value basis, rather than amortised cost(senior and mezzanine loans), which recognise potential future impairments in accordance with IFRS 9. IFRS 9 uses an expected credit loss impairment model. Since 1 March 2020, the Manager has reflected its assessment of the long term negative impact of COVID 19 on real estate markets and to the long term potential recovery of its loan assets. These fair value adjustments applied to the bilateral loan book since 1 March 2020 are not realised losses.
- 2. Based on dividends paid/declared in the twelve month period to this fact sheet date. Dividend yield based on last reported dividend and share price at fact sheet date.
- 3. Total NAV return assumes dividends are reinvested. YTD = Calendar year, 1yr = last 12 months, 3 yr = last 36 months, 5yr = last 60 months. Total NAV Return calculations are based on a rolling model.
- 4. Investment Portfolio is based on the drawn Fair Value of bonds and loans, net of all leverage.
- 5. The weighted average effective yield is based on Cheyne Capital's pricing assumptions and actual returns may differ materially from those expressed or implied herein. This is levered yield weighted against the net fair value of the investments.
- 6. Sum of available cash and cash held as collateral less accrued dividends and expenses.
- 7. Asset type definitions
 - Core assets that benefit from having long term income
 - Core + assets that benefit from having strong current income, but do require some measure of asset management to optimise its income profile and term
 - Value add / transitional assets that require asset management (typically refurbishment) and re-letting to secure a core income profile
- Gross of all leverage
- 9. Balance sheet leverage which includes the 25% partial recourse on the asset level financing.
- 10. The weighted average effective yield is based on Cheyne Capital's pricing assumptions and actual returns may differ materially from those expressed or implied herein. Bond yields are presented as yield to stated maturity (and considering the current marked price) on the underlying loans in the CMBS.
- 11. Reflects average levered current yields weighted by the net fair value of each investment. Some loans also enjoy equity upside participation, which is only recognised following evidenced delivery, which can result in significant incremental gains in excess of the accounting yield. The yield is based on Cheyne Capital's pricing assumptions and actual returns may differ materially from those expressed or implied herein. The portfolio includes listed notes, of which some are leveraged.
- 12. The LTV has been calculated by Cheyne Capital by reference to the total commitment made to an investment (whether drawn or undrawn), divided by the future value ascribed to the collateral by Cheyne Capital. In determining these values, Cheyne Capital has taken into consideration red book valuations that are instructed at least annually, as well as its own outlook on the valuation of the underlying collateral.
- 13. Bond portfolio is only partially leveraged. The Company is not utilising its maximum capacity for leverage. See Financing Summary for further details.
- 14. RECI has a limit on balance sheet leverage of 40% of NAV, as stated in its borrowing policy.

All figures are as at 31 March 2025 unless specified otherwise.

Further information on the Company including the latest share price, prospectus and financial statements may be found at www. https://realestatecreditinvestments.com and is available from Cheyne Capital Management at REIR@cheynecapital.com or on +44 (0) 7968 7450

Disclaimer:

This document is issued by Cheyne Capital Management (UK) LLP ("Cheyne Capital"). Cheyne Capital is authorised and regulated by the Financial Conduct Authority of the United Kingdom (the "FCA").

This document is being issued inside and outside the United Kingdom by Cheyne Capital only to and/or is directed only at persons who are professional clients or eligible counterparties for the purposes of the FCA's Conduct of Business Sourcebook. This document must not be relied or acted upon by any other persons, Cheyne Capital neither provides investment advice to, nor receives and transmits orders from, investors in Real Estate Credit Investments. Limited ("RECI") nor does it carry on any other activities with or for such investors that constitute "MiFID or equivalent third country business" for the purposes of the FCA Rules.

The information contained herein is intended only for the person or entity to which it is addressed and may contain confidential and/or privileged material. Any dissemination or other unauthorised use of this information by any person or entity is strictly prohibited. The distribution of this document may be further restricted by law. No action has been or will be taken by either of Cheyne Capital or RECI, to permit the possession or distribution of this document in any jurisdiction (other than a expressly described herein) where action for that purpose may be required. Accordingly, this document may not be given or used in any jurisdiction except under circumstances that will result in compliance with any applicable laws and regulations. Persons to whom this document is communicated should inform themselves about and observe any such restrictions.

This document is not intended to constitute, and should not be construed as, investment advice. Potential investors in RECI should seek their own independent financial advice. This document has been provided to you for informational purposes only and may not be relied upon by you in evaluating the merits of investing in any securities or interests referred to herein. This document is not intended as and is not to be taken as an offer or solicitation with respect to the purchase or sale of any security or interest, nor does it constitute an offer or solicitation in any jurisdiction, including those in which such an offer or solicitation is not authorised or to any person to whom it is unlawful to make such a solicitation or offer. Any person subscribing for an investment must be able to bear the risks involved and must meet the suitability requirements relating to such investments. Some or all alternative investment programs may not be suitable for certain investors.

Although the information in this document is believed to be materially correct, no representation or warranty is given as to the accuracy of any of the information provided. Certain information included in this document is based on information obtained from sources considered to be reliable. We have not verified any such information and assume no responsibility for the accuracy or completeness thereof. Any projections or analysis provided to assist the recipient of this document in evaluating the matters described herein may be based on subjective assessments and assumptions and may use one among alternative methodologies that produce different results. Accordingly, any projections or analysis are subject to change without prior notification and should not be viewed as factual and should not be relied upon as an accurate prediction of future results. Furthermore, to the extent permitted by law, neither RECI nor Cheyne Capital nor any of their respective directors, agents, service providers or professional advisers assumes any liability or responsibility nor owes any duty of care for any consequences of any person acting or refraining to act in reliance on the information contained in this document or for any decision based on it.

Past performance is not a reliable indicator of future results.

Among the risks we wish to call to the particular attention of recipients are the following:

- (1) RECI's investment programme is speculative in nature and entails substantial risks;
- (2) the investments of RECI may be subject to sudden and large falls in price or value and there could be a large loss upon realisation of a holder's investment, which could equal the total amount invested;
- (3) as there is no recognised market for many of the investments of RECI, it may be difficult or impossible for RECI to obtain complete and/or reliable information about the value of such investments or the extent of the risks to which such investments are exposed;
- (4) the use of a single investment manager could mean a lack of diversification and, consequently, higher risk, and may depend upon the services of key personnel, and if certain or all of them become unavailable, RECI may suffer losses;
- 5) Cheyne Capital will receive performance-based remuneration;
- (6) the market price of shares in RECI does not necessarily reflect its underlying net asset value; and
- (7) the price of shares (and the income from them) can go down as well as up and may be affected by changes in rates of exchange.